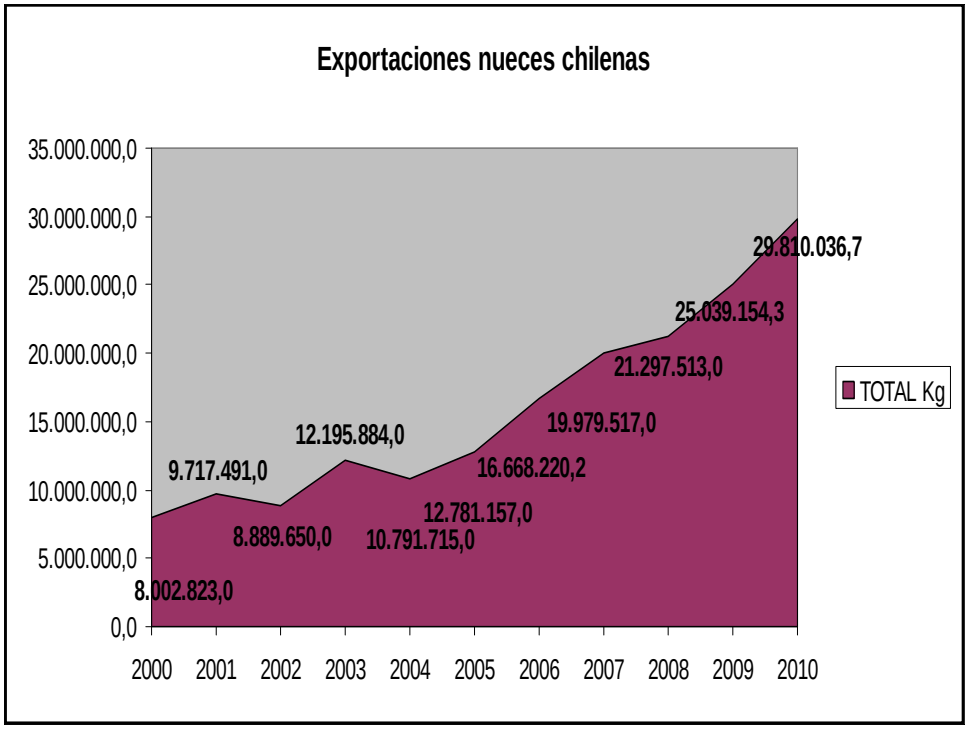
Exportaciones nueces chilenas
35.000.000,0
30.000.000,0
25.000.000,0
20.000.000,0
15.000.000,0
10.000.000,0
5.000.000,0
0,0
2000
2001
2002
2003
2004
2005
2006
2007
2008
2009
2010
8.002.823,0
9.717.491,0
8.889.650,0
12.195.884,0
10.791.715,0
12.781.157,0
16.668.220,2
19.979.517,0
21.297.513,0
25.039.154,3
29.810.036,7
TOTAL Kg

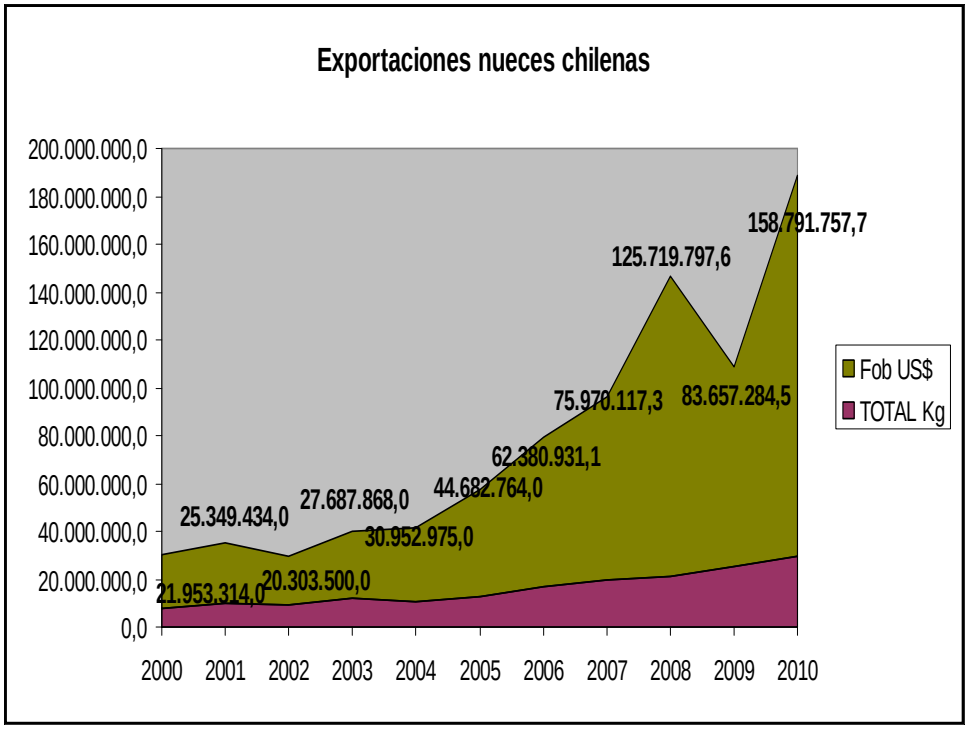
Exportaciones nueces chilenas
200.000.000,0
180.000.000,0
160.000.000,0
140.000.000,0
120.000.000,0
100.000.000,0
80.000.000,0
60.000.000,0
40.000.000,0
20.000.000,0
0,0
2000
2001
2002
2003
2004
2005
2006
2007
2008
2009
2010
21.953.314,0
25.349.434,0
20.303.500,0
27.687.868,0
30.952.975,0
44.682.764,0
62.380.931,1
75.970.117,3
125.719.797,6
83.657.284,5
158.791.757,7
Fob US$
TOTAL Kg

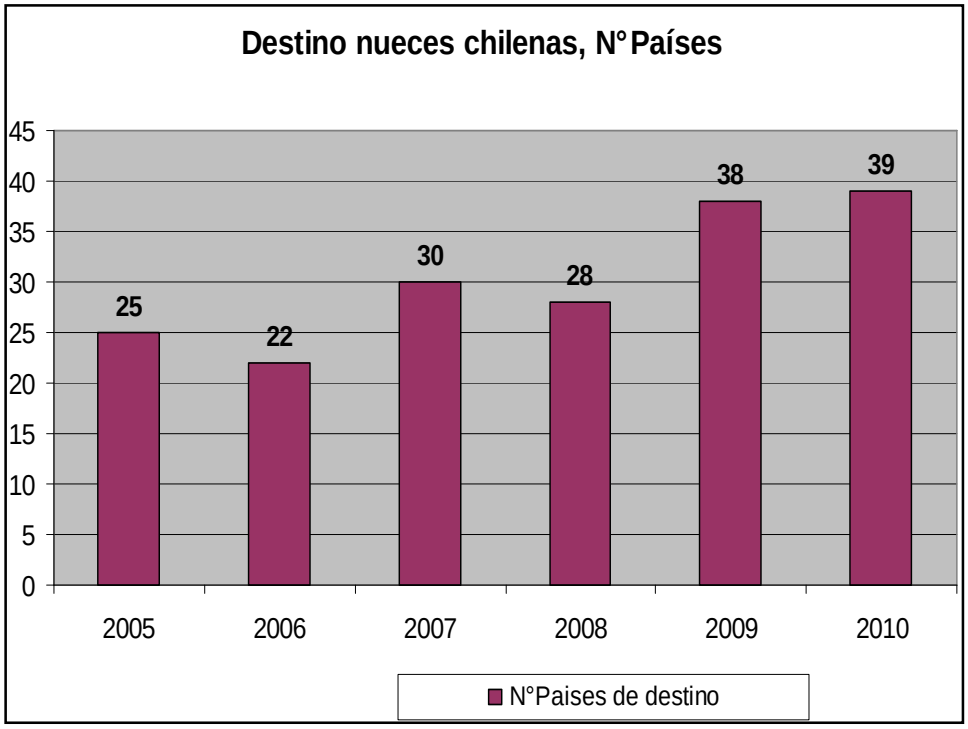
Destino nueces chilenas, N° Países
45
40
35
30
25
20
15
10
5
0
25
22
30
28
38
39
2005
2006
2007
2008
2009
2010
N°Paises de destino

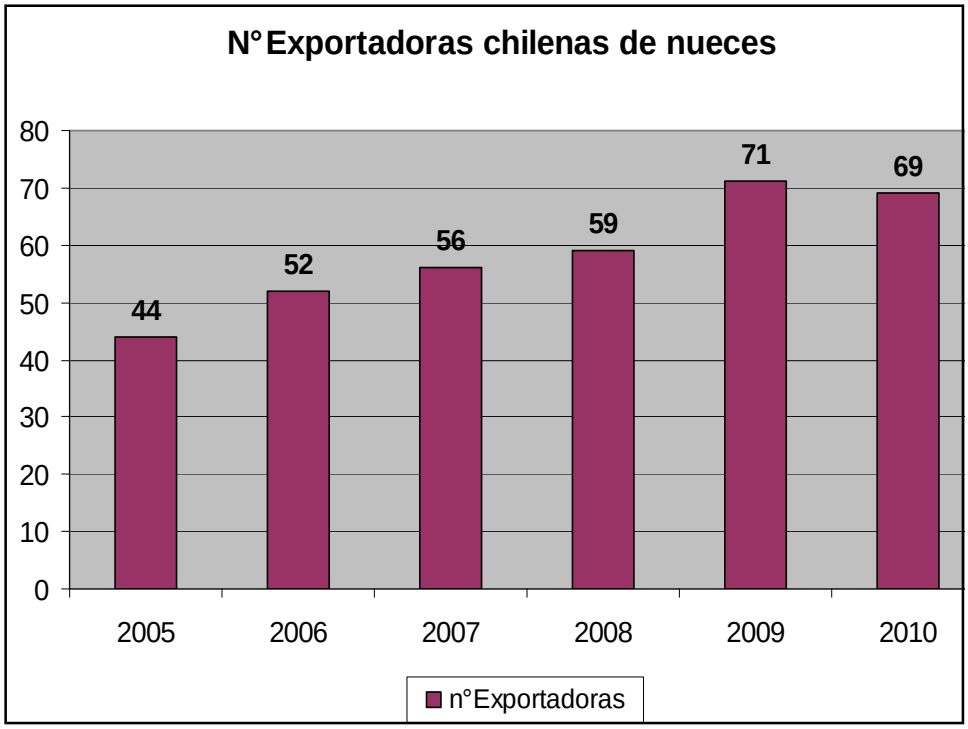
N° Exportadoras chilenas de nueces
80
70
60
50
40
30
20
10
0
44
52
56
59
71
69
2005
2006
2007
2008
2009
2010
n°Exportadoras

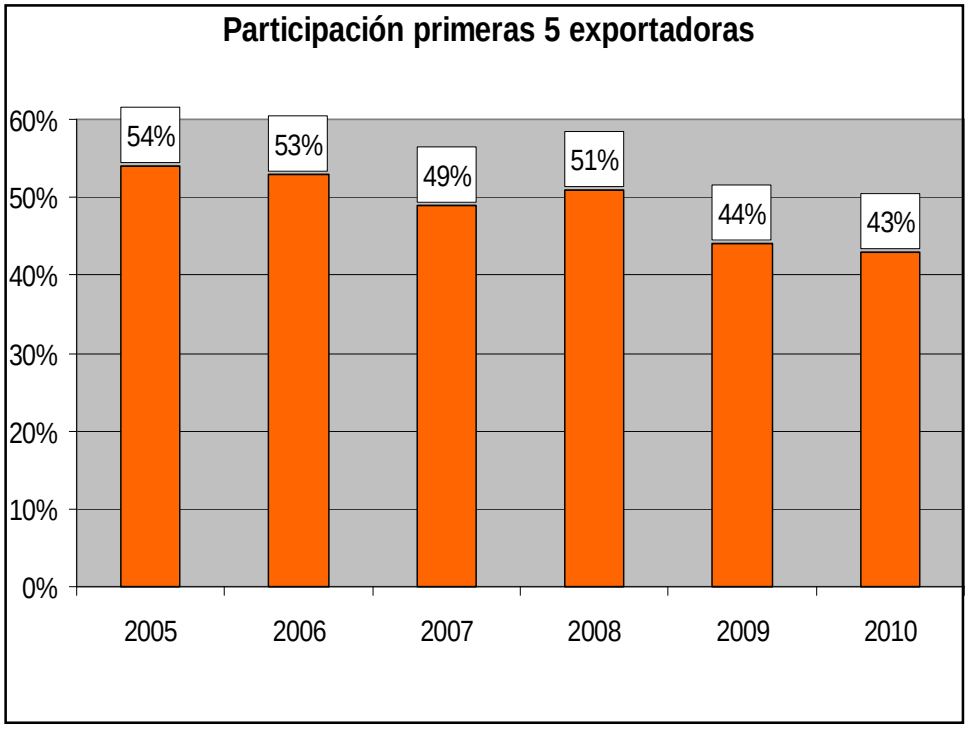
Participación primeras 5 exportadoras
60%
50%
40%
30%
20%
10%
0%
54%
53%
49%
51%
44%
43%
2005
2006
2007
2008
2009
2010

EXPO
3 /4 DE MAYO / 2011
SHERATON SANTIAGO HOTEL
Y CENTRO DE CONVENCIONES